

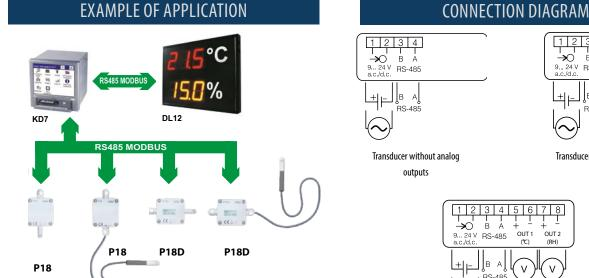
P18, P18L, P18D - TEMPERATURE AND HUMIDITY TRANSDUCER

P18, P18D

- Built-in temperature and humidity sensor or with probe on 0.5 m wire.
- Calculation of selected physical quantities (dew-point temperature, absolute humidity).
- Interface RS-485 Modbus.
- 2 analog outputs 0/4 . . . 20 mA or 0 . . . 10 V (option).
- Standard d.c. current or d.c. voltage output signal
- Storage of measured and calculated maximum and minimum values
- Visualisation of measured value on a LCD display (only P18D).

P18L

- Built-in temperature and humidity sensor. .
- Supply from current loop
- 1 analog output 4 ... 20 mA.



P18D

0

0

Measurement and recording of temperature and humidity.

4...20

mA

OUTPUTS

0

..10

V

INPUT

only P18, P18D

RS

485

FEATURES

MOD

BUS

LPConfig

RS

485

Program

OCE 3

AH: 11,4 9/3 CEEA

6

BP1

OCE A O

C F

→ B A + -9...24 V RS-485 OUT1 a.c./d.c. (°C) OUT 2 (RH) L±l⊨ B A mΑ mA RS-485

T T B A

Transducer with current outputs

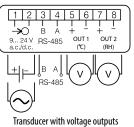


Fig. 1 Connection way of electric signals – P18, P18D.

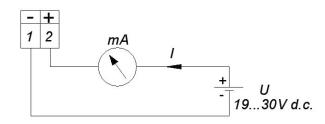


Fig. 2 Connection way of electric signals – P18L

www.ditel.es

P18, P18L, P18D - TEMPERATURE AND HUMIDITY TRANSDUCER



TECHNICAL DATA

INPUTS						
Input type	Measuring range	Error				
	P18, P18D: -40 <u>-20 60</u> 85°C P18L: -30 <u>-20 60</u> 85°C +/- 0.5%					
Relative humidity	0100%	+/- 2% for RH = 10 90% +/- 3% for RH in the remaining range				
OUTPUTS						
Output type	Admissible load resistance	Remarks				
4 30 4	$R_{load} \leq 100 W$	for P18/P18D				
420 mA	$R_{load} \leq 500 W$	P18L				
010V R _{load} ≥ 1 kW only P18/P18D		only P18/P18D				

DIGITAL INTERFACE (ONLY P18/P18D				
Interface type	Transmission mode	Baud rate		
RS-485 Modbus RTU	8N1, 8N2, 8E1, 801	4,8; 9,6; 19,2; 38,4; 57,6; 115,2 kbit/s		

EXTERNAL FEATURES				
Overall dimensions 38 ´ 58 ´ 118 mm				
Weight 125 g				
Protection grade ensured by the casing: IP65				
Fixing	on a wall			

RATED OPERATING CONDITIONS					
Supply voltage	P18, P18D	9 24 V d.c./a.c	input power < 0.5 VA		
	P18L	1930 V d.c.	input power < 1 VA		
Temperature		ambient: -20 <u>23</u> 60°C			
Humidity		< 95%	inadmissible condensation		
Operating position		any	in application not exposed to water contact		
		sensor chamber towards the earth	in application exposed to water contact		
Preheating time		15 minutes			
Air flow rate		\geq 0.5 m/s (P18/ P18D) \geq 2 m/s (P18L)			

SAFETY AND COMPATIBILITY REQUIREMENTS					
Electromagnetic compatibility	noise immunity	acc. to EN 61000-6-2			
Electromagnetic compatibility	noise emissions	acc. to EN 61000-6-4			
Isolation between circuits	basic				
Pollution level	2				
Installation category	III	acc. to EN 61010-1			
Maximal phase-to-earth operating voltage	50 V				
Altitude a.s.l. <2000 m					

P18, P18L, P18D - TEMPERATURE AND HUMIDITY TRANSDUCER



ORDERING CODE

	P18(D) -	X	XX	E	X
Analog outputs - sensor:					
without outputs, sensor on the housing		0			
current 420 mA, sensor on the housing		1			
voltage 010V, sensor on the housing		2			
without outputs, probe on the wire 0,5 m		3			
current 420 mA, probe on the wire 0,5 m		4			
voltage 010V, probe on the wire 0,5 m		5			
Version:					
standard			00		
custom-made*			ΧХ		
Language:				-	
English				Ε	
Acceptance tests:					-
without extra quality requirements					0
with quality inspection certificate					1
acc. to customer's request*					Х

	P18L -	XX	X
Version:			
standard		00	
custom-made*		XX	
Acceptance tests:			
without extra quality requirements			0
with an extra quality inspection certificate			1
according to customer's request*			Х

ORDER EXAMPLE:

The code: **P18 - 100E0** means: temperature and humidity transducer of P18 type, with a current analog output: 4...20 mA, standard version, user's manual in English, without extra quality requirements. If required, one must additionally order a sensor protection shield acc. to the table 1, eg. shield 08744-490-014 means a filter made of sintered bronze.

Order code	Design	Name	Construction	Features	Typical application
20-015-00-00011	.)	Membrane filter	Casing made of PCV, membrane of teflon. Laminated by a film. Pore size: 1 μm	Mean filtration effect. Maximal temp.: up to 80 °C Response time: t10/90:15 s	Building automation. In rooms with low pollution.
20-015-00-00007		Filter made of teflon	Sintered teflon. Pore size: 50 µm	High chemical resistance Maximal temp.: up to 180 °C Response time: t10/90:14 s	Drying process in chemical applications.
20-015-00-00003		Filter made of sintered bronze	Sintered bronze. Pore size: 60 µm	High mechanical resistance. To co-operate in high pollution environments. Applied at small air humidity Response time: t10/90:10 s	Agricultural applications.

